

BLAULITE HRV 5

Heat recovery ventilators for commercial applications

Casing

• Steel casing is covered with high quality multilayer aluminium and zinc alloy to prevent corrosion. The casing is equipped with a switch to turn the ventilator off when the service panel is opened. Service access from both left and right side. For outdoor installation the roof is necessary (optional).





Heat recovery core

 Unique plate heat exchanger is made of polystyrene and designed for high-efficient heat recovery. The stainless steel drain pan is located on the inlet and outlet sides.

Fans

• The unit is equipped with supply and exhaust centrifugal fans with backward curved blades and built-in thermal overheating protection with automatic restart. The electric motors and impellers are dynamically balanced.

Defrost system

 Fan stop defrost system is activated when the outdoor temperature falls below 23 °F (-5 °C).

Filter

- Washable MERV 6 air filters in exhaust and supply air streams.
- Filters MERV 8, MERV 13 optional.

HRV 5

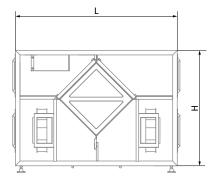
| Additional Air Pressure Drop with optional filters | | | |
|--|---------------------------|------|--|
| Filter type | Air flow [CFM] 100 200 | | |
| MERV 8 | 0.03 | 0.06 | |
| MERV 13 | 0.2 | 0.4 | |

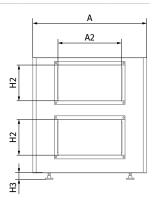
Control

- The unit incorporates an integrated automation and control system with following functions:
 - Operation mode switch.
 - Air flow balancing by supply and exhaust fan independent speed adjustment.
 - Automatic recovery core frost protection.
 - External control device connection.

Overall dimensions [in]

| Model | Α | A2 | Н | H2 | Н3 | L |
|----------------|------|----|----|----|----|------|
| Blaulite HRV 5 | 25 ½ | 14 | 26 | 8 | 4 | 36 ½ |





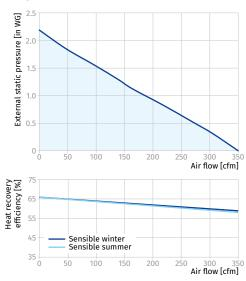
| MODEL | QUANTITY | COMMENTS | PROJECT |
|-------|----------|----------|---------------|
| | | | location: |
| | | | architect: |
| | | | engineer: |
| | | | contractor: |
| | | | submitted by: |
| | | | |



Technical data

| Parameters | Blaulite HRV 5 |
|---|---------------------------|
| Voltage [V / 60 Hz] | 1 ~ 120 |
| Unit power [W] | 460 |
| Unit current [A] | 3.8 |
| Minimum circuit Amps [MCA] | 4.8 |
| Maximum over current protection [MOP] | 6.2 |
| Sensible effectiveness @ max air flow [%] | 66 |
| Air flow @ ESP 0.4" WG [CFM] | 300 |
| Air flow max [CFM] | 350 |
| Transported air temperature [F] | -35 up to +140 |
| Outer skin casing material | 21 gauge galvanized steel |
| Insulation | 1" mineral wool |
| Connected air duct size [in] | 8×14 |

BLAULITE HRV 5



| Accoustic Noise Power Chart (dBA) at unit ports | | | |
|---|----------------------------|--------------------------------|--|
| Air flow | Fresh air to building port | Exhaust air from building port | |
| 300 CFM at 0.4 in. w.g. | 69 dBA | 69 dBA | |
| 120 CFM at 0.2 in. w.g. | 51 dBA | 51 dBA | |